

# **Low Volume Rotating Vane Flowmeter**



measuring monitoring analysing

# **DPM**





- Measuring ranges: 0.015-0,3...0.05-5 l/min water
- Accuracy: ±1% (±2,5%) of full scale
- p<sub>max</sub>: 16 bar; t<sub>max</sub>: 80 °C
- Connection: G¼, G¼ female 1/8" NPT, 1/4" NPT female
- Material: brass nickel-plated or stainless steel
- Medium: infrared light transmissive



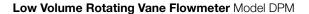
KOBOLD companies worldwide:

AUSTRALIA, AUSTRIA, BELGIUM, BULGARIA, CANADA, CHINA, CZECHIA, EGYPT, FRANCE, GERMANY, GREAT BRITAIN, HUNGARY, INDIA, INDONESIA, ITALY, MALAYSIA, MEXICO, NETHERLANDS, PERU, POLAND, REPUBLIC OF KOREA, ROMANIA, RUSSIA, SPAIN, SWITZERLAND, THAILAND, TUNISIA, TURKEY, USA, VIETNAM

KOBOLD Messring GmbH Nordring 22-24 D-65719 Hofheim/Ts.

♣ Head Office:

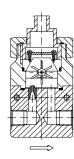
+49(0)6192 299-0 +49(0)6192 23398 info.de@kobold.com www.kobold.com





#### **Application**

The KOBOLD model DPM flowmeters are used for measuring and monitoring liquids. Due to its compact construction the measuring instrument is suitable for use with machines with minimum available space. The system can be used in a wide variety of applications because the output pulses can be analysed in many different ways.



### **Areas of Application**

- Low viscosity liquids
- Non-conductive liquids
- Volume dosing with external electronics
- Filter aid

#### **Technical Details**

Accuracy:

DPM..000, F300: ± 2.5% of full scale

DPM...F390,

DPM...L, DPM..C:  $\pm$  1% of full scale Linearity:  $\pm$  1% of full scale

Repeatability: 0.5%

Medium temperature: -40...+80°C
Ambient temperature: -30...+60°C
Max. operating pressure: 16 bar
Protection: IP 65

#### Materials

Housing: brass nickel-plated

stainless steel 1.4404

Upper part: brass nickel-plated

stainless steel 1.4404

Union nut: brass nickel-plated or

stainless steel 1.4305 1.4404

Orifice: 1.4404
Axle: sapphire
Rotating vane: polypropylene
Vane mount: polysulfone

Gasket: NBR (standard), FPM or

EPDM (optional)

#### **Operating Principles**

The medium flows through a specially shaped flow housing and causes a vane to rotate. This rotary motion is sensed by optoelectronics in a non-contacting manner, and converted to an asymmetric frequency signal or an analogue signal. A frequency divider with symmetrical output is available as an option. The frequency is proportional to the flow velocity.

The vane is sapphire-supported: this ensures a high degree of linearity and long service life.

#### **Electronics**

### Frequency output (OEM without CE-Sign)

Power supply:  $4.5 - 12 V_{DC}$ Supply current: typ. 7 mA

Signal amplitude high: approx. power supply

Signal amplitude low: ≤ 0.2 V

Transmitter cut-off

voltage: 3 V max.

Transmitter supply

current: 8 - 12 mA
Output loss: max. 2.5 mWatt
Electrical connection: solder pins

Pulse output: NPN, Open Collect., max.10 mA

## Frequency output (option frequency divider)

Power supply: 24  $V_{DC}$  ±20% Supply current: 40 - 50 mA

Signal amplitude high: approx. power supply

Signal amplitude low: ≤ 0.2 V

Output loss: max. 2.5 mWatt Electrical connection: plug M12x1

(option: 2 m PVC cable)

Division ratio (option):  $1...1_{128}$  factory set Pulse output: PNP, open collector,

max. 20 mA

## Analogue output (option plug-on display)

Power supply:  $24 V_{DC} \pm 20\%$ 

Output: 0-20 mA or 4-20 mA, 3-wire technology

Max. load: 500  $\Omega$ 

Electrical connection: plug connector M12x1 or

DIN 43 650

Option: plug-on display (with plug

connector DIN 43 650 only)

# Compact electronics

Display: 3-position LED

Analogue output: (0)4...20 mA adjustable,

max. 500 Ω

Switching outputs: 1 (2) semiconductor PNP or

NPN, set at the factory

Contact operation: programmable N/C/ N/O contact

Setting: via 2 buttons

Power supply:  $24 V_{DC} \pm 20\%$ , approx. 100 mA,

3-wire technology

Electrical connection: plug connector M12x1

# Low Volume Rotating Vane Flowmeter Model DPM



## Order Details (Example: DPM-1107 G1 0000)

Meas.	approx.	approx.	Gasket model			
range [l/min] water	frequency [Hz] at max. value	pressure [bar] at max. value	Material brass	Material st. steel	Connection	Electronic analyser
15 - 300 ml/min	165	0.93	DPM-1103	DPM-1503	G1= G1% female G2= G1¼ female N1= 1%" NPT N2= 1¼" NPT	Frequency output 0000 = Frequency output, NPN, without cable (OEM), no CE F300 = Frequency output, plug M12x1, PNP F320 = Frequency divider 1:2, plug M12x1, PNP F340 = Frequency divider 1:4, plug M12x1, PNP F390 = Freq. divider 1¹/128, plug M12x1, PNP F500 = Frequency output, PNP, 2 m PVC cable, PNP F520 = Frequency divider 1:2, 2 m PVC cable, PNP F540 = Frequency divider 1:4, 2 m PVC cable, PNP F590 = Freq. divider 1¹/128, 2 m PVC cable, PNP F590 = Freq. divider 1¹/128, 2 m PVC cable, PNP L303 = 0-20 mA output, M12x1 plug L403 = 4-20 mA output, plug DIN 43 650 L443 = 4-20 mA output, plug DIN 43 650 L443 = 4-20 mA output, plug DIN 43 650 L443 = LED display, 2x open collector, PNP, plug M12x1 C30M = LED display, 2x open collector, NPN, plug M12x1 C34P = LED display, 4-20 mA, 1x open collector, PNP, plug M12x1 C34N = LED display, 4-20 mA, 1x open collector NPN, plug M12x1 C34N = LED display, 4-20 mA, 1x open collector NPN, plug M12x1
50 - 700 ml/min	228	1.16	DPM-1107	DPM-1507		
0.05 - 1.0	217	0.53	DPM-1110	DPM-1510		
0.05 - 2.0	344	0.91	DPM-1120	DPM-1520		
0.05 - 3.0	372	0.61	DPM-1130	DPM-1530		
0.05 - 4.0	415	0.57	DPM-1140	DPM-1540		
0.05 - 5.0	439	0.57	DPM-1150	DPM-1550		

<sup>\*</sup> Please specify flow direction in writing

# Plug-on Display

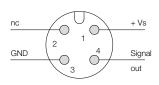
for model DPM...L443... (with 4 -20 mA output and DIN plug connector)

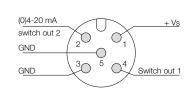
Description	Order number
4-position LED, plug connector DIN 43 650, 3-wire, power supply through analogue output	AUF-3000

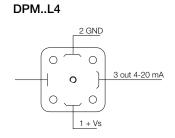
## **Electrical Connection**

DPM..0000 DPM..L3 / DPM..F DPM..C



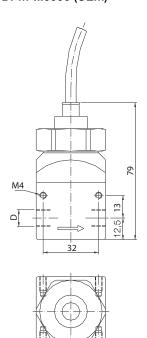






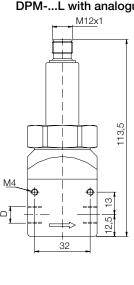


Dimensions [mm]
DPM-...0000 (OEM)



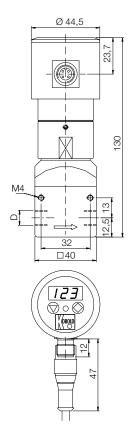
□40

DPM-...F with frequency output DPM-...L with analogue output





DPM-...C with compact electronics



DPM-...L with analogue output and plug-on display

